# existing sustainability

rankings risk inventories indicators etc.

## issues on a global scale









## SUSTAINABLE GEALS




















































on September 25th 2015 countries adopted a set of goals



to end poverty, protect the planet and ensure prosperity for all as part of a new sustainable development agenda



each goal has specific targets to be achieved over the next 15 years





## SUSTAINABLE GEALS 17 GOALS TO TRANSFORM OUR WORLD

#### **Facts & figures**

767 million people live below the international poverty line of \$1.90 a day

Just under 10 per cent of the world's workers live with their families on less than \$1.90 per person per day

The overwhelming majority of people living below the poverty line belong to two regions: Southern Asia and sub-Saharan Africa

High poverty rates are often found in small, fragile and conflict-affected countries

One in four children under age five in the world has inadequate height for his or her age

Every day in 2014, 42,000 people had

#### **Targets**

By 2030, eradicate extreme poverty for all people everywhere, currently measured as people living on less than \$1.25 a day

By 2030, reduce at least by half the proportion of men, women and children of all ages living in poverty in all its dimensions according to national definitions

Implement nationally appropriate social protection systems and measures for all, including floors, and by 2030 achieve substantial coverage of the poor and the vulnerable

By 2030, ensure that all men and women, in particular the poor and the vulnerable, have equal rights to economic resources, as well as access to basic services, ownership and control over land and other forms of property, inheritance, natural resources, appropriate new technology and financial services, including microfinance

By 2030, build the resilience of the poor and those in vulnerable situations and reduce their exposure and

#### **2017 Social Progress Index**

The Social Progress Index is an aggregate index of social and environmental indicators that capture three dimensions of social progress: Basic Human Needs, Foundations of Wellbeing, and Opportunity. The 2017 Social Progress Index includes data from 128 countries on 50 indicators.

Return to www.socialprogressimperative.org



## an aggregate index of social and environmental indicators that capture 3 dimensions of social progress

## Basic Human Needs Foundations of Wellbeing Opportunity

the 2017 Social Progress Index includes data from 128 countries on 50 indicators

#### **Netherlands** ▼

2017 Social Progress Index GDP PPP per capita score/value rank 89.82/100 7/128 \$46,354 7/128

The scorecard highlights a country's relative strengths and relative weaknesses compared to 15 peer countries with a similar GDP per capita. Elements of the Social Progress Index are marked with a blue dot where the country performs comparatively well, a red dot where it performs relatively poorly, a yellow dot where its performance is average for its peer group, and a gray dot when there isn't sufficient data to make a judgment. Elements marked with a blue ring are areas where the country slightly over-performs while areas where the country slightly under-performs are marked with red ring.

	score/ value	rank	strength/ weakness		score/ value	rank	strength/ weakness		score/ value	rank	strength/ weakness
<b>Basic Human</b>	94.97	9		Foundations of	91.15	2	0	Opportunity	83.33	9	
Needs				Wellbeing							
								Personal Rights	93.60	7	
Nutrition and Basic	99.24	24		Access to Basic	99.22	8		Political rights	40.00	1	
Medical Care				Knowledge				Freedom of expression	16.00	1	
Undernourishment	5.00	1		Adult literacy rate	No d	ata		Freedom of assembly	0.87	10	
Depth of food deficit	8.00	1		Primary school	99.85	8		Private property rights	90.00	3	
Maternal mortality rate	6.92	20		enrollment				ate property rights	33.33		
Child mortality rate	3.80	17		Secondary school	100.00	1					
Deaths from infectious	27.30	43		enrollment  Gender parity in	0.02	34		Personal Freedom and Choice	88.90	5	
diseases				secondary enrollment				Freedom over life	90.56	14	
Water and Sanitation	n 99.27	22		Access to Informatio	n 94.82	2 3	0	choices  Freedom of religion	4.00	1	
Access to piped water	100.00	1		and Communication					0.00		

$\mathbf{D}$	CI	$\sim$ L		$\Lambda$	ΝN		De
	<b>3</b> 1	Сг	U	MAIN	N 1	14.	

FOUNDATIONS OF WELLBEING

OPPORTUNITY

#### **COMPONENTS**

#### **INDICATORS**

#### DEFINITION

#### **Nutrition and Basic Medical Care**

Water and Sanitation

Shelter

Personal Safety

Undernourishment

Depth of food deficit

Maternal mortality rate

Child mortality rate

Deaths from infectious diseases

#### Depth of food deficit

The number of calories needed to lift the undernourished from their status, everything else being constant. The average intensity of food deprivation of the undernourished, estimated as the difference between the average dietary energy requirement and the average dietary energy consumption of the undernourished population (food-deprived), is multiplied by the number of undernourished to provide an estimate of the total food deficit in the country, which is then normalized by the total population.

Source: Food and Agriculture Organization of the United Nations



#### Our Vision

We envision a world in the near future where we can experience the benefits of consumer products without causing harm to people or going beyond the environmental limits of our planet.

### **Our Mission**

To use the best sustainability science to help companies make the everyday products we use better and more sustainable.

- Science-based
- 23 Stakeholder-informed
- Focused On Impact



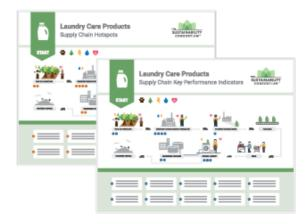
TSC Product Sustainability Toolkit



Category Sustainability
Profile



Sustainability Insights



Supply Chain Diagram



#### Category Sustainability Profile

#### **Key Performance Indicators**

QUESTION	RESPONSE OPTION						
Crop Supply Mapping     For what percentage of your crop supply can you identify the country, region, or farm of origin?	<ul> <li>A. We are unable to determine at this time.</li> <li>B. The following percentages represent the origins of our crop supply:</li> <li>B1% is the portion of our crop supply for which we are unable to determine the origin.</li> <li>B2% is the portion of our crop supply for which we have identified the country of origin.</li> <li>B3% is the portion of our crop supply for which we have identified the region of origin.</li> <li>B4% is the portion of our crop supply for which we have identified the farm of origin.</li> </ul>						
2. Access to Opportunities for Smallholder Farmers  What percentage of your smallholder farmer-sourced crop supply, by mass, was sourced from smallholder farmers that are supported by a program to increase opportunities for agricultural training, inputs, and services?	<ul> <li>A. Not applicable. We do not source our supply from smallholder farmers.</li> <li>B. We are unable to determine at this time.</li> <li>C. The following percentage of our smallholder farmer-sourced crop supply, by mass, was sourced from smallholder farmers that are supported by a program to increase opportunities for agricultural training, inputs, and services:</li> <li>C1%.</li> </ul>						
3. Child Labor Use - On-farm  What are the outcomes of the risk assessments for the worst forms of child labor performed on your crop supply?	<ul> <li>A. We are unable to determine at this time.</li> <li>B. The following percentages, by mass purchased, represent the outcomes of our risk assessment(s) for the worst forms of child labor for our crop supply:</li> <li>B1% of crop supply came from low-risk countries with corrective actions taken for any known high-risk sites.</li> <li>B2% of crop supply came from high-risk countries that have high-risk sites for which we took corrective actions.</li> <li>B3% of crop supply came from high-risk countries, but an audit determined the site risk to be low.</li> </ul>						



#### Sustainability Insights

#### Water

Farming can use a significant amount of water and contribute to freshwater depletion, which is problematic in water-stressed regions. Growers can measure and track water use, and use methods such as precision agriculture, which applies only the amount of water needed, low-water or dry-processing methods, or irrigation water management to improve water efficiency.



#### **Use of Resources**

#### **Packaging**

Packaging design should be optimized to ensure that packaging performs its essential functions of containment and protection while minimizing use of materials, energy resources, and environmental impacts across the life cycle of the packaged product. Under-packaging and over-packaging can both lead to increased impacts. These impacts may be mitigated by using more energy-efficient manufacturing, creating packaging materials from renewable resources, designing packaging to be recyclable, and encouraging consumer recycling.




#### **Workers and Communities**

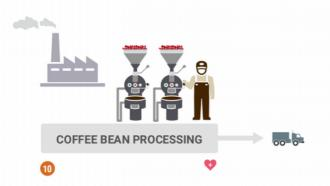
#### Forced or Child Labor

In some areas, there is a risk of forced or child labor, characterized by actions such as trafficking, withholding wages or documents, and restricting workers to the work site. Manufacturers should determine if and where forced or child labor occurs, and work with supply chain partners and experts to address these issues to ensure all workers have fair working conditions.



### **Supply Chain** Diagram



















ccess to opportunities for mallholder farmers - On-farm: perators of small-sized farms, specially women, face a umber of challenges including ccess to agricultural inputs, ervices, and markets.



Child labor use - On-farm: Issues involved in child labor use in coffee farming may include no pay, long working hours, dangerous working conditions, and limited access



Fuel combustion and energy generated to power farm operations can cause climate change, deplete resources, and impact human health.



Fertilizer application - On-farm: Fertilizer use can cause soil and water quality impacts

and climate change.



Labor rights - On-farm: Farm workers are at risk of several labor rights issues such as unfair pay, discrimination, and

sexual harassment and assault.



The conversion of fores coffee farms can lead t mental impacts and clir change from deforesta



Vorker health and safety n-farm: Farm workers can evelop serious health problems



Worker health and safety -Manufacturing: Processing workers can develop serious

to education.



Energy consumption -Packaging production: Packaging production can



tion of the final product can

measures sustainability of food systems in 34 countries

around three key issues outlined in 2015 BCFN Milan Protocol designed around the Sustainable Development Goals

food loss and waste sustainable agriculture nutrition



## FOOD SUSTAINABILITY INDEX





## FOOD SUSTAINABILITY INDEX



Germany's score in the food loss and waste pillar was strong, the result of very high scores in the food loss and enduser waste categories. In sustainable agriculture, the country also scored highly, with full marks in several indicators within the water resources and air categories, including climate change mitigation and water management, outweighing a more mixed performance in the land use category. However, Germany receives a middling score for nutritional challenges, as strong scores within the life quality and life expectancy categories were let down by a poor score for physical activity and within the dietary patterns category.



0-33

33-67

67+

FOOD LOSS AND WA	STE	SUSTAINABLE AGRICULTURE		NUTRITIONAL CHALLENGES		
Food loss	_	Water resources	-	Life quality —		
Food loss	96.71	Environmental impact of agriculture on water	95.33	Prevalence of malnourishment	97.62	
Policy response to food loss	100.00	Sustainability of water withdrawal	100.00	Micronutrient deficiency	75.90	
Causes of distribution-level loss	75.00	Water scarcity	100.00	Enabling factors	66.74	



## FOOD SUSTAINABILITY INDEX

#### **Food Loss and Waste**





Largest food wasters (per person per year)



Saudi Arabia 427kg



Indonesia 300kg



**US** 277kg



UAE 196kg

Methane from food in landfills is

21 times more damaging

Reducing US food waste by 20% over 10 years would cut

#### 18 million tons

of greenhouse gases annually

In developing countries, food losses

In rich countries, consumers waste most food



infographics







occur before reaching the consumer





One third of the world's food,

#### 1.3 billion tonnes

is lost or wasted at a cost of

\$750 billion

every year



Meanwhile,

#### 795 million people

are going hungry



The carbon footprint of food waste accounts for about

#### 3.3 giga-tonnes

of greenhouse gas emissions, which is equivalent to one third of annual emissions from fossil fuels



If **one quarter** of the food currently lost or wasted were saved, it would be enough to feed the world's hungry

TOP PERFORMERS

1. France

LOWEST PERFORMERS

23. United Arab Emirates

## ranking logo's















# demands of a top label ambitious, transparant, trustworthy





























TOP KEURMERK	TOP KEURMERK
Rainforest Alliance (Tropische groenten en fruit)	Rainforest Alliance (Koffie, thee en chocolade)
Environment  Animal welfare (Wo)men & work  Control  Transparency	Environment  Animal welfare  (Wo)men & work  Control  Transparency
Lees meer informatie	Lees meer informatie

Rainforest Alliance is het keurmerk van de gelijknamige wereldwijde organisatie voor natuurbehoud en betere sociale omstandigheden in landbouw, bosbouw en toerisme.

#### Welke eisen stelt het?

Het Rainforest Alliance keurmerk garandeert dat sinds 2005 geen bossen zijn gekapt en



#### **FAIR TRADE ORIGINAL &**



B Goed op weg

Klik hier voor score rapport: 14 uit 20

#### Samenvatting duurzaamheid

Fair Trade Original Koffie heeft het B-label behaald. Fair Trade Original behoort volgens ons daarmee tot de duurzamere koffiemerken. Er zijn echter nog verbeterpunten.

Merkhouder: Fair Trade Original

**Hoofdkantoor:** Culemborg, the Netherlands





#### FAIR TRADE ORIGINAL DUURZAAMHEID SCORE RAPPORT

5 uit 8

Vragen over Milieubeleid

Laatst bijgewerkt: 7 January 2018 door Willemijn Laatst gecontroleerd: 7 January 2018 door Hilary Vragen over Klimaatverandering/ CO2 emissies 2 uit 4 Onderstaande tekst is automatisch vertaald en bevat mogelijk fouten. Klik hier voor de originele (engelse) versie 1. Heeft het merk (bedrijf) enig beleid om de CO2 uitstoot te Fair Trade Original implementeert verschillende maatregelen ter Bron vermindering van de uitstoot van broeikasgassen van zowel haar beperken of te compenseren van zowel zijn eigen operaties als die van zijn bevoorradingsketen? eigen activiteiten en de supply chain, zoals totale klimaat neutraliteit voor de totale koffie supply chain en de eigen verrichtingen (zie link, pagina 16-17). Fair Trade Original publiceert cijfers over verpakking en 2. Heeft het merk (bedrijf) de jaarlijkse absolute 'klimaatvoetafdruk' Bron van zijn eigen operaties gepubliceerd en is het bedrijf erin geslaagd commuter reizen. Andere in absolute cijfers worden niet specifiek deze algehele klimaatvoetafdruk te verminderen ten opzichte van gepresenteerd (zie link, pagina 16-17). het voorafgaande verslagjaar? 3. Heeft het merk (bedrijf) de jaarlijkse absolute 'klimaatvoetafdruk' Fair Trade Original ontwikkeld van de Fair Trade klimaat Standard, Bron gepubliceerd van zijn bevoorradingsketen buiten zijn eigen waarin de eis voor projecten die vermindering van de uitstoot in operaties, en is het erin geslaagd deze algehele klimaatvoetafdruk producent en plattelandsgemeenschappen, waardoor ze in te verminderen ten opzichte van het voorafgaande verslagjaar? aanmerking komen voor Fairtrade Carbon Credits. Een absolute klimaat voetafdruk voor de supply chain of een vermindering is evenwel. 4. Heeft het merk (bedrijf) zich tot doel gesteld om in ieder geval al Fairtrade Original heeft al bereikt klimaat neutraliteit met Bron zijn eigen operaties uiterlijk in 2030 volledig klimaatneutraal te compensatie voor zijn eigen activiteiten door middel van maken, en loopt het op schema om dit doel te behalen? geloofwaardige carbon offset programma's (zie link, pagina 16).

Onderstaande tekst is automatisch vertaald en bevat mogelijk fouten.



# help create a world where **everyone has enough to eat**

the world's largest food and beverage companies have enormous influence

provide people who buy and enjoy products information to **hold the Big 10 accountable** for what happens in their **supply chains** 

Nestle, PepsiCo, Unilever, Mondelez, Coca-Cola, Mars, Danone, Associated British Foods, General Mills, Kellogg's

8 - 10 Good
 6 - 7 Fair
 4 - 5 Some progress

# BRANDS

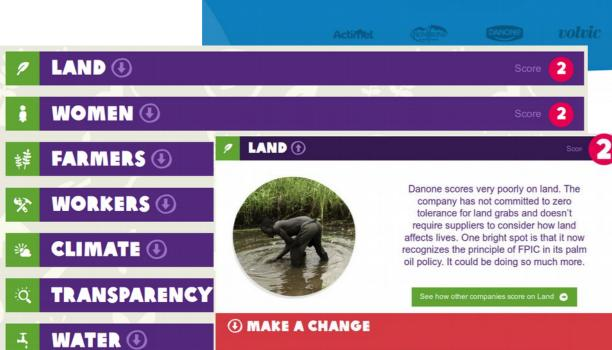
**● 0 - 1** Very poor

3 Poor

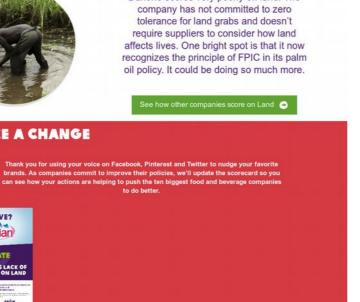
MAR **APR** FEB SEP FEB OCT 2013 2013 2014 2014 2015 2016 Score Total Company 52/70 1 48/70 2 Nestle Coca Cola 40/70 3 3 Kelloggis 3 37/70 5 5 8 34/70 **MARS** 49% 5 5 =5 34/70 3 3 **PEPSICO** 49% =5

# BRANDS





evian

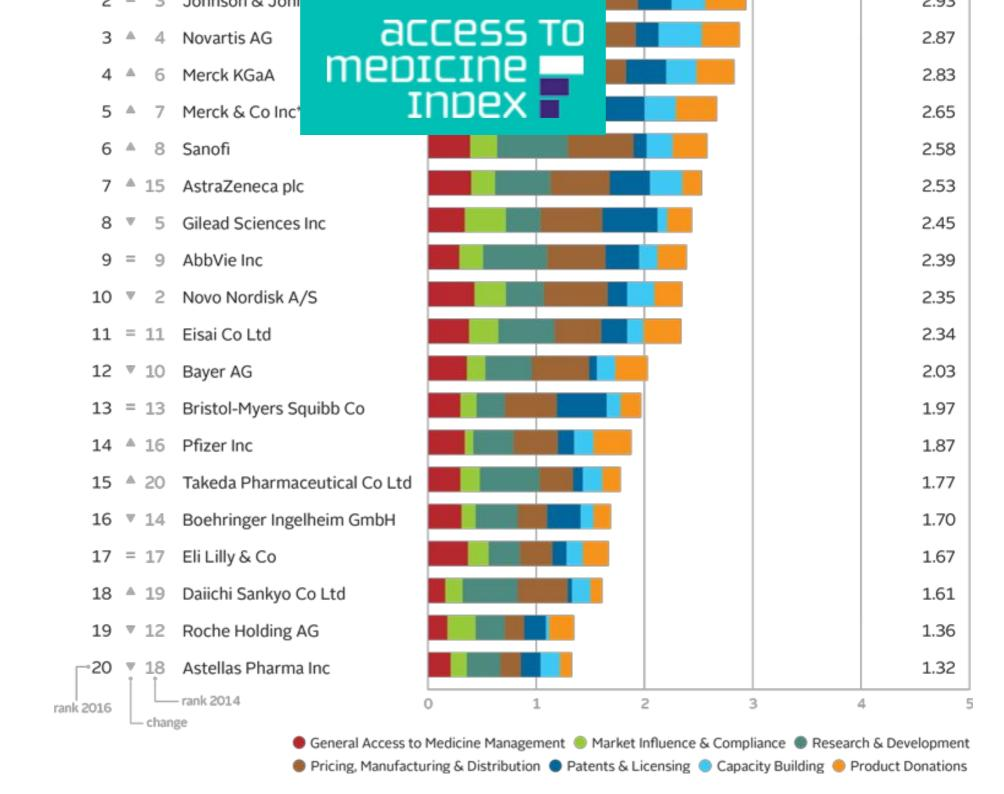






stimulate and guide
pharmaceutical and vaccine companies
to do more for
people in low- and middle-income countries
without access to medicine or vaccines

- 1. **build** stakeholder consensus
- 2. stimulate companies to compete on health
- 3. share best practices and spur collaboration





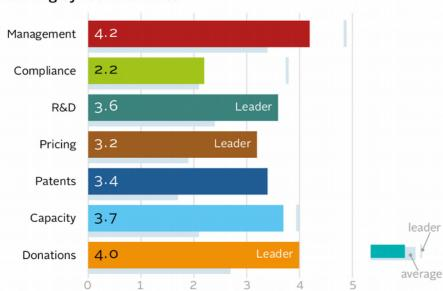


## GlaxoSmithKline plc



Stock Exchange: XLON • Ticker: GSK • HQ: Brentford, UK • Employees: 101,255

#### Ranking by technical area



#### Ranking by strategic pillar



#### **PERFORMANCE**

GSK is in 1st place for the fifth time. It is the most access-oriented company in the Index, with a clear access-to-medicine strategy that aligns with its corporate strategy, and company-wide ownership and accountability for access. Its leadership is reflected in many areas: it has clearly committed to R&D for low- and middle-income countries, bases R&D part-

projects that target independently identified, high-priority product gaps. It leads in product donations and in applying equitable pricing strategies, and is a leader in voluntary licens ing and capacity building. However, GSK falls back in compliance: e.g., it was found to have breached criminal law in China for bribery. GSK has taken steps to prevent such breaches in

#### PERFORMANCE BY TECHNICAL ARE

#### GENERAL ACCESS TO MEDICINE MANAGEMENT

RANK 3

SCORE 4.2

Loses leadership but remains on podium. GSK drops two positions to 3rd, as peers gain the edge in access management. It maintains an overall good performance here, with strengths in all areas of measurement except innovation.

Access strategy aligns with corporate strategy. GSK's access strategy aligns with its corporate strategy and focuses on pricing, innovative performance incentives and marketing. It includes an Africa 2020 strategy with access objectives. Access is a driver for the company's vaccines and ViiV Healthcare businesses.

Company-wide ownership of access. GSK's
Corporate Executive Team is accountable for
ensuring access objectives and progress toward
each target are achieved. Each layer of targets
and actions has accountable owners. Progress
against these commitments is reported to the
board-level Corporate Responsibility Committee.

#### Top performer in stakeholder engagement.

GSK has a clear strategy for stakeholder engagement, which includes processes for engagement by its local offices. Local stakeholder perspectives are collected during all phases of the company's activities. GSK publishes its stakeholder engagement information.



now include level of technical knowledge, quality of services delivered and overall performance of GSK's business. Nevertheless, GSK does not disclose the payments it makes to healthcare professionals working in countries in scope.

Lobbying activities are transparent and appear responsible. GSK is transparent about its policy positions on access. It has a policy of not making political contributions, including in the USA. Its US branch has a Political Action Committee for employees to make contributions.

Has breached criminal law in China for bribery. GSK has been found in breach of criminal law in China for bribery of non-government personnel to obtain commercial gains. It received a fine of GBP 297 mn. It has also been found in breach of codes of conduct for ethical marketing three times, and of civil law in the US during the period of analysis.

▶ Innovation: revolving-door policy to prevent conflicts of interest. GSK introduced a "cooling-off" period for new employees from the public sector: for six months, they cannot work on projects they were involved with in their previous role. This includes a ban on direct engagement with former colleagues still working on those projects during the cooling-off period.

and out-sourced clinical trials are conducted ethically.

High transparency around clinical trials data.

The company has high standards of clinical trial data transparency, including providing scientific researchers access to patient-level data upon request, via clinical study data request.com.

▶ Innovation: signing on to combat antimicrobial resistance. GSK signed the Declaration by the Pharmaceutical, Biotechnology and Diagnostics Industries on Combating Antimicrobial Resistance in January 2016, thereby committing to investing in R&D that aims to meet public health needs.

Shares intellectual property with several partners. GSK shares intellectual property for research into HIV/AIDS, malaria, TB and NTDs. The company has reached several new agreements via WIPO Re:Search, as of 2015, including providing a researcher at the University of British Columbia with a set of proprietary compounds with different anti-malarial properties.

### PRICING, MANUFACTURING & DISTRIBUTION

RANK 1

SCORE 3.2

Rises six places to become the leader. GSK jumps from 7th to 1st in 2016, taking the lead in equitable pricing, notably for its considera-

Uses Considered and Considered to senting to



# Transparantiebenchmark Transparency benchmark

research on the content and quality of social reporting in Dutch companies

onale Goede Doelen Loterijen N.V.

## Transparantiebenchmark

Deelnemers Pos. Cat. Totaal 199 Royal BAM Group 198 Alliander N.V. 197 Schiphol Group 003 196 Siemens Nederland 195 Havenbedrijf Rotterdam N.V. 006 195 NS 194 TenneT Holding B.V. 007 Nederlandse Gasunie N.V. KOPGROEP 193 Van Lanschot Bankiers 193 ABN AMRO Group N.V. 192 011 Vitens N.V. KPN 012 191 Rabobank 013 191 DSM N.V. 014 191 ppij voor Ontwikkelingslanden NV AKZO Nobel N.V. 016 189 Heijmans 017 188 Enexis Holding N.V. de Volksbank N.V. 188 188 Philips Lighting N.V. 188 Bank Ned. Gemeenten N.V. 187 ING Groep 022 187 COVRA NV 022 187 Ernst & Young Nederland 187 Koninklijke Philips N.V. De Nederlandsche Bank N.V. 026 185 Delta Lloyd Groep 185 Vederlandse Waterschapsbank NV 185 Unilever N.V. 027 EBN 027 185 PostNL 031 Aegon N.V. 031 184 PricewaterhouseCoopers Heineken N.V. 034 183 183 034 Achmea 183 NN GROUP 034 ACH 182 Kendrion N.V. 037 038 180 Menzis Holding B.V. TERVO VolkerWessels 038 1 - Onderneming en bedrijfsmodel Air France - KLM 2 - Beleid en resultaten LGERS Vivat Verzekeringen 3 - Managementaanpak Albron Nederland B.V. 040 043 Ordina N.V. 4 - Relevantie atschappij voor Noord-Nederland 5 - Duidelijkheid inklijke Boskalis Westminster N.V. 6 - Betrouwbaarheid ASR Nederland N.V. 046 SBM Offshore 7 - Responsiviteit Koninklijke Wessanen N.V.

8 - Samenhang



## Transparantiebenchmark

Inhoudsgericht normenkader									100
1. Onderneming en bedrijfsprofiel	33		2. Beleid en resultaten 34 3. I						
1A. Profiel en waardeketen	10	2A. Beleid en (zelf opgelegde) verplichtingen						3A. Governance en remuneratie	10
1B. Proces van waardecreatie	10		2B. Doelstellingen						8
1C. Omgevingsanalyse (incl. risico's en kansen)	8	2C. Economische aspecten van ondernemen	8	2D. Milieu-aspecten van ondernemen	8	2E. Sociale aspecten van ondernemen	8	3C. Toekomstverwachting	5
1D. Strategische context	5							3D. Verslaggevingscriteria	10
Kwaliteitsgericht normenkader									
		- Delia Citati		C. Datus and as abaid		- Decreased deals		O. Companies	100
4. Relevantie	20	5. Duidelijkheid	20	6. Betrouwbaarheid	20	7. Responsiviteit	20	8. Samenhang	20
Materialiteit	8	Begrijpelijkheid	6	Juistheid, volledigheid	17	Gerichtheid op belanghebbenden	13	Strategische focus	5
Reikwijdte en afbakening	6	Beknoptheid	4	Voorzichtigheid	3	Bijdrage aan maatschappelijk debat	2	Contextuele samenhang	6
Tijdigheid	6	Inzichtelijkheid	7			Durf	5	Integratie	6



## makes sustainability transparent

organizations and individuals answering 20 of the most relevant sustainability questions by filling in a percentage

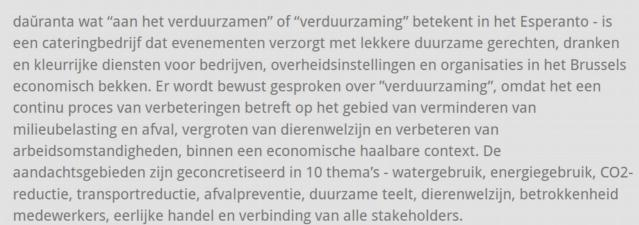
be transparent be clean





#### 1. daŭranta

Cateringbedrijf, Sterrebeek, BE



1070



Lees minder



#### 2. Dynameco BV Culinary Organic Support

Cateringbedrijf, Diepenveen , NL

Met smakelijke, ambachtelijke en biologische streekproducten van de beste kwaliteit verzorgt Dynameco Culinary Organic Support thuis of op uw bedrijf een smaakvolle en verrassende catering in heel Nederland en ver daar buiten. Het cateren van evenementen, van heel klein tot heel groot, is mogelijk. Met de missie duurzaamste chef van Nederland werkt Olivier van der Staal bij voorkeur met de beste producten: duurzaam, biologisch en streekproducten uit Nederland en zo nodig uit de hele wereld.

1030







Lees minder



#### 3. Yoghurt Barn

Restaurant, Utrecht, NL

Loei lekker!

"Kwaliteit begint bij passie. Passie voor de natuur, lekker eten en genieten.

350

## Ш

## for a specific category



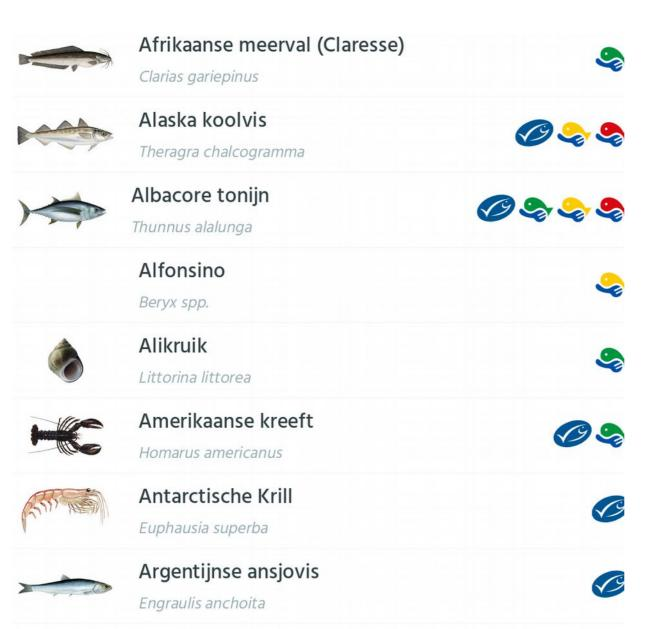






# rates fish, shellfish and other seafood for sale in The Netherlands







#### Good fish

Deze vis is niet overbevist of wordt gekweekt, met minimale schade aan



#### Second best

Deze vis is een tweede keus. Er zijn problemen met de visserij of kweek



#### **Avoid**

Koop deze vis niet, er is sprake van of de manier van vangst/ kweek is k



#### **MSC** certificate

Het MSC keurmerk staat voor goede duurzame wijze is gevangen



#### **ASC** certificate

Het ASC keumerk staat voor vis die verantwoorde manier is gekweekt.



#### **Bycatch**

Bijvangst is extra gevangen vis die t vissen van een ander soort wordt ge





#### Geelvintonijn

Thunnus albacares

#### Herkomst

Atlantische Oceaan (FAO 27), Stille Oceaan (FAO 71, 77, 81)

#### Kweek- / Vangstmethode

Wild, Handlijnen en hengelsnoeren machinaal, Ringzegen



#### **Uitleg beoordeling**

Er zijn zes MSC gecertificeerde visserijen in de Stille Oceaan en één gecertificeerde visserij in de Atlantische Oceaan. Vaak wordt geelvintonijn samen gevangen met albacore of skipjack tonijn gevangen.

Tonijnvissers werken met handlijnen (hengel, jiggen, trolling) of ringzegens gevangen. Er zitten ook meerdere hengel- en ringzegenvisserijen in het MSC beoordelingstraject.



#### Geelvintonijn

Thunnus albacares

#### Herkomst

Stille Oceaan, centraal oostelijke (FAO 77) Deelgebieden: Golf van Californië



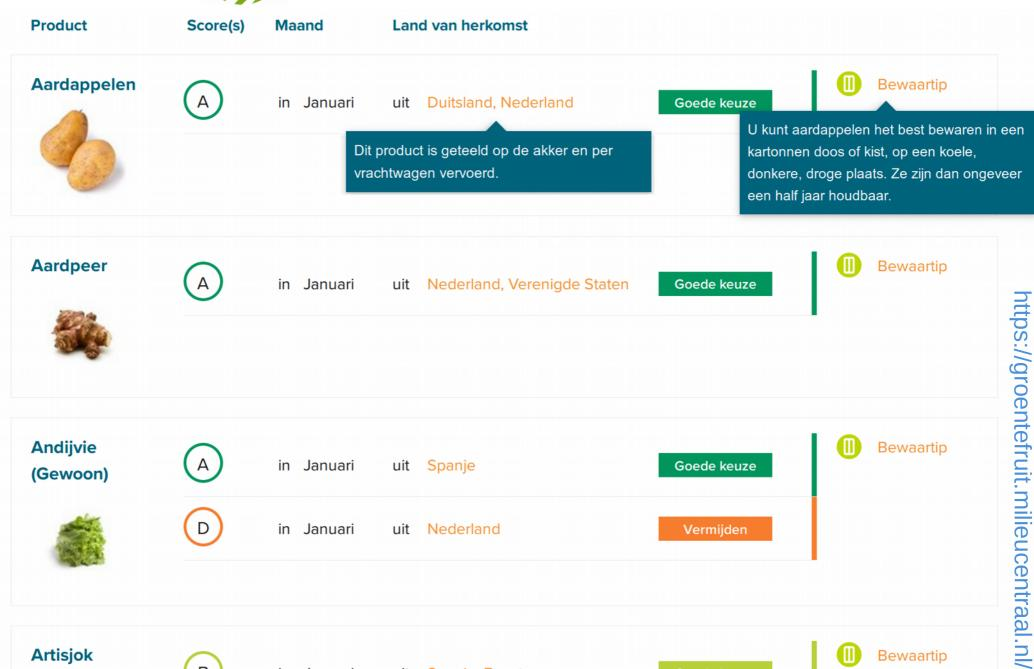


#### Kweek- / Vangstmethode

Wild, Handlijnen en hengelsnoeren



method ReCiPe 2.0



uit Spanie, Egypte

Goede keuze

В

in Januari

TAT YOUR OWN. EERLIJK VLEES DIRECT VAN DE BOER

Uitdam

WESTPOORT

AMSTERDAM-NOORD

Zwanenburg

# with Meat Your Own you buy meat directly from Dutch farmers who are open about

Badhoevedorp

Schiphol

Schiphol-Rijk

Aalsmeerderbrug

senhout Aalsmeer

# origin circumstances production method slaughter

Abcoude

den Berg

Ankeveen

## MEAT YOUR OWN. EERLIJK VLEES DIRECT VAN DE BOER



#### **DE GROENE GRIFFIOEN** VEEHOUDERIJ



**VIN WEESP** 

#### **PRODUCTEN**











### Omvang van het bedrijf

**OVER HET BEDRIJF** 

• Er zijn 50 melkkoeien op het

Persoonlijke motivatie en ar

"We willen niet te veel (mel (preventieve) medicatie goe natuurgebieden in de buurt,

In de toekomst willen we all betreft dichter bij de natuu om te komen genieten en in

- Er scharrelen 25 kippen op h
- De Groene Griffoen beschik
- Er worden circa 10 dieren pe

#### PRODUCTIEKETEN GROENE G

De Groene Griffioen

#### ONDERSCHEIDENDE KENMERKEN





**GEEN INGREPEN BIJ** 



**GEBRUIK REGIO** VOER



**ANTIBIOTICUM** 





**NATUURBEHEER OP HET** BEDRIJF



LAAG GEBRUIK



#### Slachterijen

Weesp

Boeren

Abattoir Noord-Hollan

Oost-Graftdijk

#### Dierenwelzijn en diergezond

- Het ras Montbeliarde wordt
- Het Montbeliarde ras heeft groeisnelheid;
- De kalveren krijgen alleen na
- De stierkalveren verlaten he verversing van de kudde;
- Er zijn koe borstels aanwezig
- Er is een natuurlijke voortpla inseminatie (KI) toegepast;
- Er wordt geen antibiotica ge

Milieu en omgeving

## IV

## what's next

## **Questionmark**

## **Initiative Transparent about Sustainability**

